

FATIMA COLLEGE

(Autonomous)

Re-Accredited with 'A' Grade by NAAC (3rd Cycle) College with Potential for Excellence (2004-2019) Mary Land, Madurai - 625 018.

FEEDBACK ANALYSIS - TEACHERS

2015 - 2016

Feedback on curriculum is a regular phenomenon in Fatima College as it aids in the quality sustenance and enrichment of the curriculum. The college updates the curriculum periodically by closely adhering to the policies and guidelines issued by the concerned regulatory authorities. It is in response to the rising demands in the field of Higher Education that the curriculum is regularly updated and it is aligned with the Choice Based Credit System - CBCS adopted by Fatima in 2001.

Besides catering to the needs of the students and the demands of the employers, frequent meetings are convened wherein the Management, Controllers of Examinations, the Deans of Curricular Affairs and the Heads of the Departments discuss Curriculum Based issues. Structured Feedback on individual courses and the syllabus of respective departments are collected semester wise from Students, Teachers, Employers and Alumnae. The collected feedback is analysed by each department. Based on the stakeholders' suggestions and recommendations, the curriculum is designed, revised and new skill-oriented courses are introduced from time to time in the Board of Studies.

The Draft Syllabus is revised in the Board of Studies and finalised. The suggestions of the University Nominees, the Subject Experts, Industrialists and Alumnae are incorporated and the Action Taken Report is presented in the next Board of studies. The curriculum is then approved in the Academic Council and the Governing Body. The Suggestions brought forth by the distinguished members of the Academic Council and the Governing Body are realized and Action taken Report are presented and documented in the minutes of the Subsequent Academic Council and Governing Body.

Structured Feedback on individual courses and syllabus is obtained from the students and course teachers the end of each year; from the alumnae during the Annual Alumnae Meet and from the Industrialists and Employers during formal meetings. The stakeholders respond to Questionnaires with 15 questions on syllabus on the scales as stated herein:

4 Strongly Agree	- SA
Agree	- A
4 Moderate	- M
4 Disagree	- D
4 Strongly Disagree	- SD

Total Number of Respondents 193 – TEACHERS

TEACHERS – 193 RESPONDENTS

Table 1 : The Syllabus is Choice Based		
OPTIONS	RESPONSES	PERCENTAGE
STRONGLY AGREE	85	44.04
AGREE	96	49.74
MODERATE	7	3.63
DISAGREE	4	2.07
STRONGLY DISAGREE	1	0.52
TOTAL	193	100

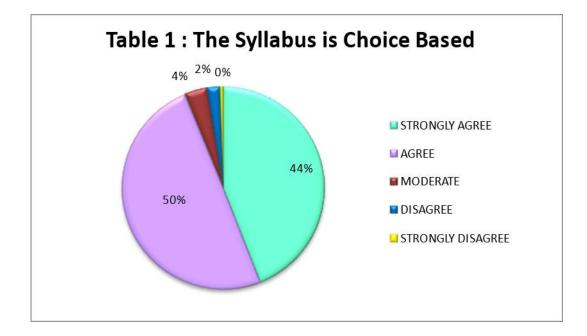


Table 2 : The Syllabus is interesting		
OPTIONS	RESPONSES	PERCENTAGE
STRONGLY AGREE	88	45.60
AGREE	93	48.19
MODERATE	9	4.66
DISAGREE	2	1.04
STRONGLY DISAGREE	1	0.52
TOTAL	193	100

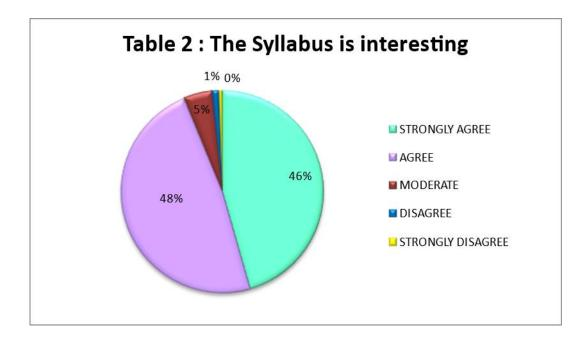


Table 3 : The Syllabus offers Academic Flexibility		
OPTIONS	RESPONSES	PERCENTAGE
STRONGLY AGREE	82	42.49
AGREE	91	47.15
MODERATE	14	7.25
DISAGREE	5	2.59
STRONGLY DISAGREE	1	0.52
TOTAL	193	100

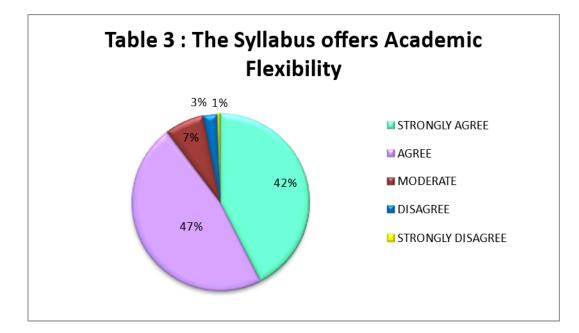


Table 4: The Syllabus includes all the Core Courses		
OPTIONS	RESPONSES	PERCENTAGE
STRONGLY AGREE	84	43.52
AGREE	98	50.78
MODERATE	7	3.63
DISAGREE	3	1.55
STRONGLY DISAGREE	1	0.52
TOTAL	193	100

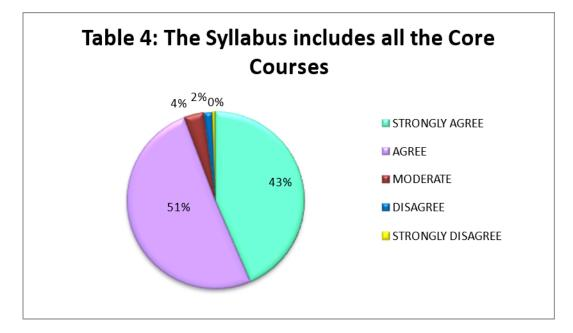


Table 5: The Syllabus includes all the dynamic courses		
OPTIONS	RESPONSES	PERCENTAGE
STRONGLY AGREE	86	44.56
AGREE	94	48.70
MODERATE	10	5.18
DISAGREE	2	1.04
STRONGLY DISAGREE	1	0.52
TOTAL	193	100

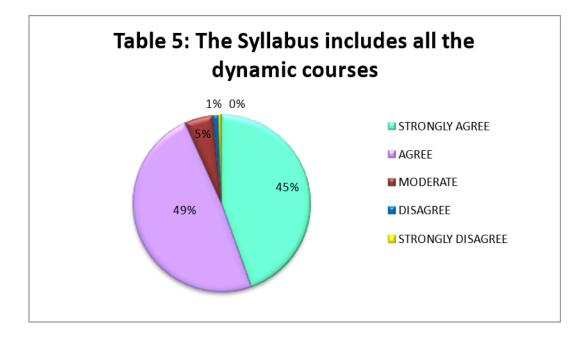


Table 6: The Syllabus is skill-oriented		
OPTIONS	RESPONSES	PERCENTAGE
STRONGLY AGREE	86	44.56
AGREE	91	47.15
MODERATE	13	6.74
DISAGREE	2	1.04
STRONGLY DISAGREE	1	0.52
TOTAL	193	100

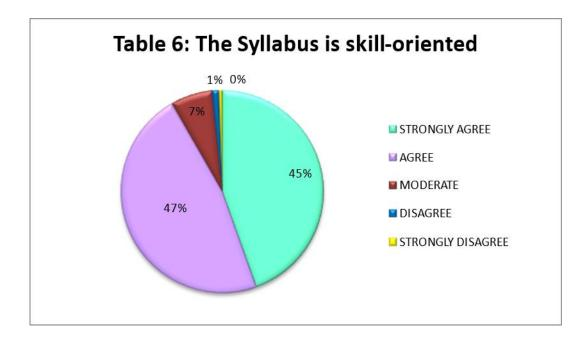


Table 7:The Syllabus has scope for Employability/Entrepreneurship		
OPTIONS	RESPONSES	PERCENTAGE
STRONGLY AGREE	85	44.04
AGREE	94	48.70
MODERATE	10	5.18
DISAGREE	3	1.55
STRONGLY DISAGREE	1	0.52
TOTAL	193	100

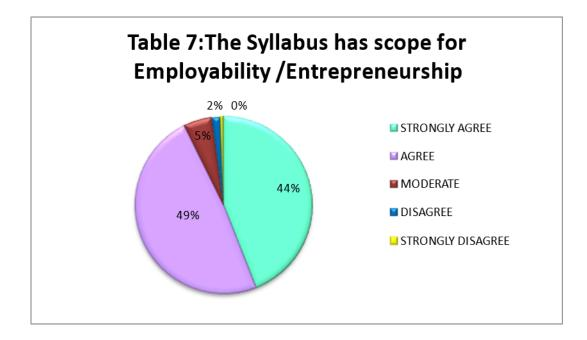


Table 8: The Syllabus is Research-Oriented		
OPTIONS	RESPONSES	PERCENTAGE
STRONGLY AGREE	88	45.60
AGREE	96	49.74
MODERATE	6	3.11
DISAGREE	2	1.04
STRONGLY DISAGREE	1	0.52
TOTAL	193	100

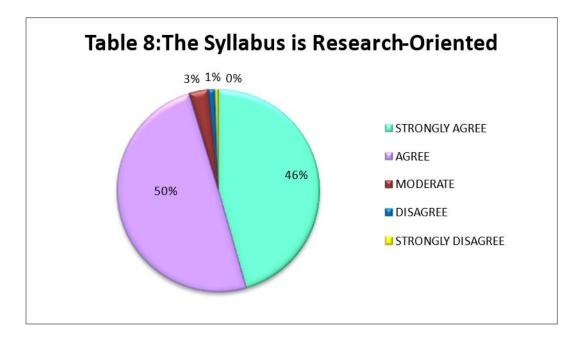


Table 9: The Syllabus is relevant to the respective levels ofProgrammes		
OPTIONS	RESPONSES	PERCENTAGE
STRONGLY AGREE	89	46.11
AGREE	92	47.67
MODERATE	6	3.11
DISAGREE	4	2.07
STRONGLY DISAGREE	2	1.04
TOTAL	193	100

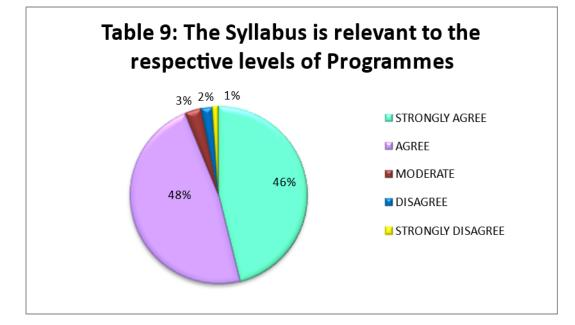


Table 10: The Syllabus deals with innovative courses		
OPTIONS	RESPONSES	PERCENTAGE
STRONGLY AGREE	85	44.04
AGREE	90	46.63
MODERATE	14	7.25
DISAGREE	2	1.04
STRONGLY DISAGREE	2	1.04
TOTAL	193	100

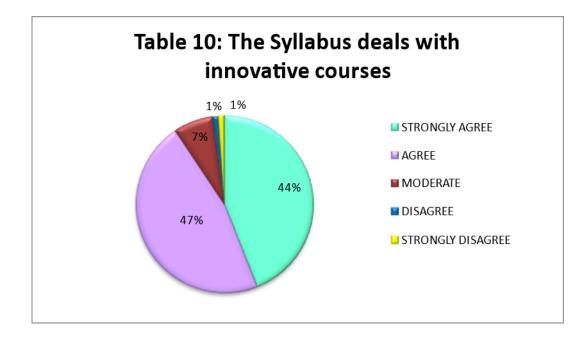


Table 11:The Syllabus paves way for Hands-on-Training		
OPTIONS	RESPONSES	PERCENTAGE
STRONGLY AGREE	87	45.08
AGREE	92	47.67
MODERATE	9	4.66
DISAGREE	3	1.55
STRONGLY DISAGREE	2	1.04
TOTAL	193	100

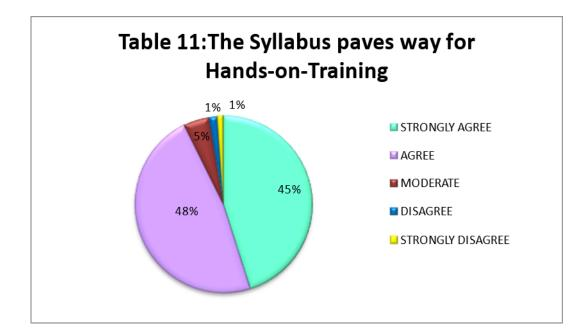


Table 12: The Syllabus is globally relevant		
OPTIONS	RESPONSES	PERCENTAGE
STRONGLY AGREE	86	44.56
AGREE	94	48.70
MODERATE	7	3.63
DISAGREE	4	2.07
STRONGLY DISAGREE	2	1.04
TOTAL	193	100

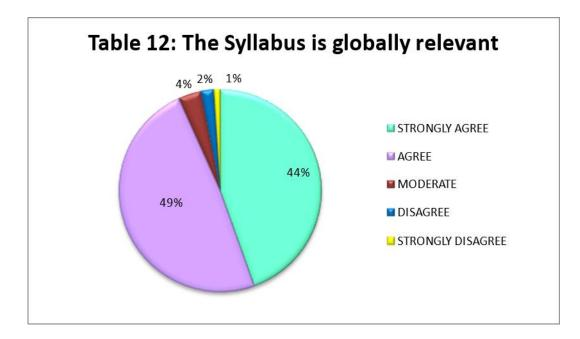


Table 13: The Syllabus is value-based		
OPTIONS	RESPONSES	PERCENTAGE
STRONGLY AGREE	85	44.04
AGREE	91	47.15
MODERATE	10	5.18
DISAGREE	5	2.59
STRONGLY DISAGREE	2	1.04
TOTAL	193	100

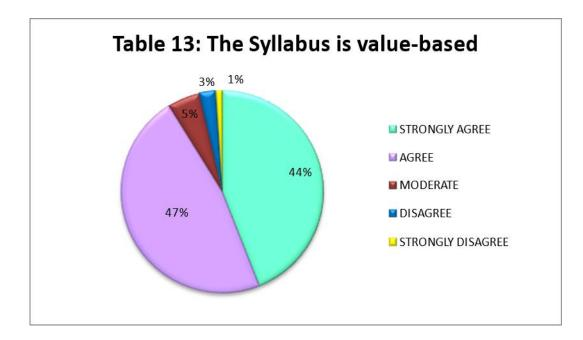


Table 14: The Syllabus in stills social responsibility		
OPTIONS	RESPONSES	PERCENTAGE
STRONGLY AGREE	89	46.11
AGREE	95	49.22
MODERATE	6	3.11
DISAGREE	2	1.04
STRONGLY DISAGREE	1	0.52
TOTAL	193	100

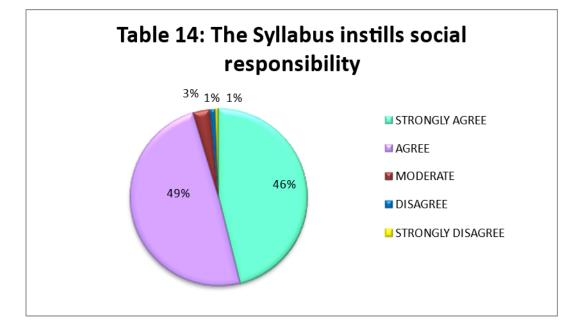


Table 15: The Syllabus promotes life long learning			
OPTIONS	RESPONSES	PERCENTAGE	
STRONGLY AGREE	88	45.60	
AGREE	95	49.22	
MODERATE	б	3.11	
DISAGREE	3	1.55	
STRONGLY DISAGREE	1	0.52	
TOTAL	193	100	

